# Optimal Growth with Labour Market Frictions<sup>\*</sup>

Marco Guerrazzi<sup>†</sup>

March 17, 2023

#### Abstract

In this paper, I build a capital accumulation model in which labour has to be alternatively employed in the production of goods or in the recruitment of workers. Within this setting, I show that (i) the intensive measure of capital may converge towards its stationary value in a non-monotonic manner; (ii) Pareto optimal allocations can also be achieved in a decentralized environment in which the wage is indexed to labour market tightness; (iii) the consistency of the wage that implements efficient allocations with the competitiveness of the market for goods relies on vanishing values of the discount rate.

#### JEL Classification: E22; E24; J64.

**Keywords:** Capital accumulation; Matching frictions; Efficiency; Capitalization effects; Zero discounting.

<sup>\*</sup>I would like to thank the participants from the GLO Global Conference 2022 for their supportive comments and suggestions. The present version also benefited of the detailed comments from two anonymous referees that helped me to improve the quality of the paper. The usual disclaimer applies.

<sup>&</sup>lt;sup>†</sup>Author contacts: Department of Economics – DIEC, University of Genoa, via F. Vivaldi, n. 5, 16126 Genoa (Italy), Phone (+39) 010 2095702, Fax (+39) 010 2095269, E-mail: guerrazzi@economia.unige.it.

# 1 Introduction

The modern theory of optimal growth with endogenous saving took its first steps in a fullemployment environment (cf. Koopmans, 1965; Cass, 1965, 1966). After the acknowledgment of the theory of equilibrium unemployment embodied in the Diamond (1982), Mortensen (1982), and Pissarides (1985) model, however, several scholars introduced labour market frictions in the form of matching externalities into 'classical' models of capital accumulation by aiming at replicating some crucial business cycles regularities such as real-wage stickiness that frictionless settings where unable to explain in a satisfactory manner (cf. Merz, 1995; Andolfatto, 1996).

Both from a theoretical and an empirical point of view, the introduction of matching frictions within models of capital accumulation raises a number of intriguing issues that the existing literature touched only marginally. For instance, whenever employment and its dynamics are determined by combining the searching efforts of unemployed workers and the recruiting efforts of entrepreneurs, the actual behaviour of the capital-labour ratio – as well as the one of per capita GDP – is affected not only by saving and consumption decisions, but also by the effectiveness of labour market activities (cf. Janiak and Wasmer, 2014). Moreover, as it usually happens in non-Walrasian environments, whenever produced output is the result of a combination of different production factors, it may be interesting to assess – in a decentralized setting – how the respective remunerations are determined and whenever they are able to implement the Pareto optimal allocations that would be chosen by a hypothetical social planner (cf. Masters, 1998). In addition, whenever there are frictions in the labour market we may be interested in checking whether they spill over into other markets by preventing them to achieve competitive allocations (cf. Brzustowski et al. 2018).

In this paper, I aim at exploring these issues by developing an analytically-tractable optimal growth model and labour market frictions supplemented by some numerical simulations. Specifically, drawing on Farmer (2013) and Guerrazzi (2015), I augment the standard setting à la Ramsey with a matching mechanism that conveys the dynamics of the employed labour force by assuming that the wasteful recruiting efforts that move jobless workers from home towards production sites are measured in terms of labour instead of produced output (cf. Farmer, 2010; Shimer, 2010). In other words, I assume that there are no vacant jobs so that their cost does not reduce the flow of new investment that boosts capital accumulation. By contrast, I suppose that a fraction of the employed workers has to be optimally allocated in recruiting activities – such as applications' screening and jobs advertising – that do not directly contribute to output production.<sup>1</sup> Within such an analytical proposal, the whole labour input enters the model economy as an additional state variable vis-à-vis productive capital, whereas its fraction employed in recruiting activities is modeled as a further control variable that can be set at a centralized or decentralized level just like households' consumption. Therefore, the resulting theoretical framework represents a straightforward reference to model capital accumulation in

<sup>&</sup>lt;sup>1</sup>This hypothesis can be rationalized on the ground that hiring is a labour-intensive activity (cf. Eriksson, 1997; Pissarides, 2000).

a matching environment with equilibrium unemployment.

Within this dynamic setting, I show that productive capital measured along its intensive margin may converge towards its stationary value in a non-monotonic manner by showing an initial phase of take-off then followed by a subsequent phase of contraction (cf. Fiaschi and Lavezzi, 2007; O'Neill, 2012). In addition, allowing employed capital to be paid according to its net marginal productivity, I show that the Pareto optimal allocations typical of a centralized economy can also be replicated in a decentralized framework in which the wage is indexed to the prevailing labour market tightness indicator (cf. Chen et al. 2011; Duval et al. 2022). Furthermore, I show that the wage that implements efficient allocations is consistent with the long-run requirements of perfect competition in the market for goods only when the discount rate of households and firms takes vanishing values as advocated by growth contributions with an environmental/ethical flavour (cf. Cline, 1992; Stern, 2007).

The theoretical framework developed in this paper and the results associated with it contribute to the existing literature on growth and labour market frictions along several dimensions. First, since workers allocated in recruiting activities are assumed to be paid as the ones employed in production, in the present setting recruiting costs are given by a share of the wage bill and – by this channel – they are fully indexed to the state variables of the model (cf. Hornstein et al., 2007). Second, among the contributions that explore the puzzling links between equilibrium unemployment and growth, this is one of the few that explicitly considers the transitional dynamics of capital and employment by taking into account the possibility that their adjustments towards the equilibrium may occur at different speeds (cf. Bean and Pissarides, 1993; Eriksson, 1997; Pissarides, 2000, Chapter 3; Pissarides and Vallanti, 2007). Moreover, addressing the consequences of labour market frictions on the degree of competition in the market for goods triggered by discounting, this paper offers a novel perspective on the relationship between the product market structure and labour market outcomes (cf. Ebell and Haefke, 2003).

The paper is arranged as follows. Section 2 describes the building blocks of the model economy. Section 3 develops the social planner problem. Section 4 offers the derivation of the centralized steady-state solution. Section 5 analyses the local dynamics of the model economy around its first-best equilibrium allocation. Section 6 develops a decentralized version and shows under which conditions it may replicate Pareto optimal allocations and meet the long-run conditions for perfect competition in the market for goods. Section 7 explores some numerical properties of the theoretical framework. Finally, Section 8 concludes.

# 2 The model

Drawing on Farmer (2013) and Guerrazzi (2015), I consider a closed model economy without a public sector in which time is continuous and supplied labour can be allocated in two alternative and essential economic activities, that is, the recruitment of unemployed workers and the production of homogenous goods that can be consumed by households or invested in additional

productive capacity. On the one hand, in each instant, the recruitment of unemployed workers occurs by matching the fraction of employed workers which are not allocated in production activities with the current fraction of jobless workers (cf. Shimer, 2010). On the other hand, the production of goods is obtained by combining the existing stock of productive capital with the fraction of employed workers which are not allocated in recruiting activities. In the remainder of this section, I introduce the building blocks of the theoretical framework under scrutiny by starting from its production side.

Suppose that in each instant – say  $t \in \mathbb{R}_+$  – there are L(t) employed workers. Such a workforce supplied by households can be directed into two distinct alternative activities by splitting L(t) in two different groups of workers, that is, the ones allocated in recruiting activities – denoted by V(t) – and the ones allocated in production activities – denoted instead by X(t). Consequently, it will hold true that

$$L(t) = V(t) + X(t) \quad \text{for all } t \tag{1}$$

According to the available production technology, the flow of current output – indicated by Y(t) – can be obtained by combining the existing stock of capital – denoted by K(t) – with the fraction of workers allocated in production activities. Therefore, taking into account that workers allocated in recruiting activities are essential to hire labour but they do not contribute at all to output, the Cobb-Douglas production function that encapsulates the technological possibilities of the model economy can be written as

$$Y(t) = S\left(\Phi(t)\right)^{\alpha} \left(L(t) - V(t)\right) \tag{2}$$

where S > 0 is an index for the efficiency of production,  $\alpha \in (0, 1)$  is the elasticity of output with respect to employed capital, whereas  $\Phi(t) \equiv K(t)/(L(t) - V(t))$  is the stock of capital over the fraction of productive labour allocated in output production and it represents the measure of capital in effective units of labour prevailing in the present theoretical framework.

In each instant, the flow of produced output can be alternatively consumed by households or invested in additional capital goods in order to increase the productivity of workers allocated in production activities. Consequently, considering the expression in eq. (2), the law of capital accumulation over time will be given by

$$\dot{K}(t) = S \left( \Phi \left( t \right) \right)^{\alpha} \left( L \left( t \right) - V \left( t \right) \right) - C(t) - \delta K \left( t \right)$$
(3)

where C(t) is households' consumption, whereas  $\delta > 0$  is the rate of capital depreciation.<sup>2</sup>

I turn now to the behaviour of households and to the dynamics of the employed labour force. On the one hand, leisure is assumed to be worthless for the households that populate the

 $<sup>^{2}</sup>$ In a conventional matching model with capital accumulation in which recruiting efforts are measured in terms of output instead of labour, savings are used to finance additions to the stock of capital and pay for the cost of vacancies. Consequently, in eq. (3) should appear and additional term with a negative sign that conveys recruiting costs (cf. Pissarides, 2000, Chapter 3).

model economy, so that they will inelastically supply their own endowment of labour which is normalized to 1. Therefore, the unemployment rate can be written as

$$U(t) = 1 - L(t) \tag{4}$$

In addition, recalling that they do not value leisure – so that they do not dislike working – and assuming that their instantaneous utility is logarithmic, the utility function of the representative household is assumed to be given by the following integral:

$$\mathcal{U} \equiv \int_{t=0}^{\infty} \exp\left(-\rho t\right) \left(\ln C\left(t\right)\right) dt$$
(5)

where  $\rho > 0$  is the discount rate (cf. Koopmans, 1965; Cass, 1965, 1966).

On the other hand, consistently with the matching framework popularized by Pissarides (2000) as then modified by Farmer (2010, 2013) and Shimer (2010), I assume that – in each instant – there is an inflow into employment fostered by the Cobb-Douglas matching between the fraction of workers allocated in recruiting activities and the fraction of unemployed workers. In parallel, I posit that there is also a simultaneous outflow from employment driven a constant share of the employed workers that lose their positions for exogenous redundancy. Consequently, the evolution of employment over time is conveyed by

$$L(t) = B(\Psi(t))^{\theta} (1 - L(t)) - \sigma L(t)$$
(6)

where B > 0 is an index for the efficiency of matching,  $\Psi(t) \equiv V(t)/(1 - L(t))$  is a measure of the labour market tightness,  $\theta \in (0, 1)$  is the elasticity of matching with respect to the fraction of workers allocated in recruiting activities, whereas  $\sigma > 0$  is the instantaneous job destruction rate (cf. Guerrazzi, 2015).<sup>3</sup>

The matching function on the right-hand-side of eq. (6) implies a straightforward trade-off between the production and the matching technologies available in the model economy which is driven by the alternative uses of labour; indeed, according to eq.s (1) and (2), allocating more (less) workers in production activities boosts (reduces) output production but – at the same time – reduces (boosts) the inflows of new employment. Nevertheless, eq. (6) still mirrors the standard trading externalities that characterize a typical matching economy; indeed, it implies that the instantaneous probability to find a job – namely,  $\left(\dot{L}(t) + \sigma L(t)\right)/U(t) = B(\Psi(t))^{\theta}$  – and the recruiting effectiveness of labour – namely,  $\left(\dot{L}(t) + \sigma L(t)\right)/V(t) = B(\Psi(t))^{-(1-\theta)}$ 

<sup>&</sup>lt;sup>3</sup>In order to assess the extent at which vacant jobs are plentiful and available workers scarce, in standard matching models labour market tightness is defined as the ratio between vacancies and unemployment. Here, since I do not consider vacancies, the degree of labour market tightness is re-defined as the ratio of workers allocated in recruiting activities over the fraction of the unemployed ones. Consequently, the labour market will be said "tighter" ("looser"), the higher (lower) the recruiting efforts of firms – as opposed to production – and the lower (higher) the fraction of the workforce that is not employed.

- are, respectively, an increasing and a decreasing function of the prevailing labour market tightness indicator (cf. Diamond, 1982; Pissarides, 2000).

## 3 The social planner problem

In the model economy described above, a benevolent and well-informed social planner will choose the level of consumption of the representative household and the share of workers allocated in recruiting activities with the aim of maximizing social welfare – which is assumed to coincide with  $\mathcal{U}$  – by considering the accumulation of productive capital and the evolution of employment over time. Such a social planner will take its decisions in a centralized manner by considering the impact of its choices on the prevailing labour market tightness indicator and solving in an optimal manner the labour allocation trade-off described above. Therefore, considering the expressions in eq.s (1), and (3) – (6), the intertemporal problem of the social planner can be written as

$$\max_{\substack{C_{\mathrm{S}} \in \mathcal{A}_{0}^{\mathrm{S}} \\ t=0}} \int_{t=0}^{\infty} \exp\left(-\rho t\right) \left(\ln C\left(t\right)\right) dt$$
s.to
$$K(t) = S\left(\Phi\left(t\right)\right)^{\alpha} X\left(t\right) - C(t) - \delta K\left(t\right)$$

$$L\left(t\right) = B\left(\Psi\left(t\right)\right)^{\theta} U\left(t\right) - \sigma L\left(t\right)$$

$$K\left(0\right) = \overline{K}, \quad L(0) = \overline{L}$$
(7)

 $K(0) = K, \quad L(0) = L$ where  $C_{\rm S} \equiv \begin{pmatrix} C(\cdot) & V(\cdot) \end{pmatrix}$  is the set of its control functions,  $\mathcal{A}_0^{\rm S}$  is the set of its admissible control strategies, whereas  $\overline{K} > 0$  and  $\overline{L} > 0$  are, respectively, the initial value of the stock of capital and the initial value of employment.<sup>4</sup>

In order to have economically meaningful trajectories, the set of all admissible control strategies  $C_{\rm S}$  starting from the initial tern  $\{0, \overline{K}, \overline{L}\}$  is defined as

$$\mathcal{A}_{0}^{\mathrm{S}} := \left\{ \mathcal{C}_{\mathrm{S}} \in \mathbb{L}_{\mathbf{loc}}^{1} \left( \mathbb{R}_{+}; \mathbb{R}_{+}^{2} \right) : \left( \begin{array}{c} K(t) \\ L(t) \end{array} \right) \in \mathbb{R}_{+}^{2} \quad \forall t \in \mathbb{R}_{+} \right\}$$
(8)

According to the definition given in (8), the components of  $C_S$  belongs to the set of locally integrable (or summable) functions such that household's consumption, the fraction of workers allocated in recruiting activities, the stock of capital and the employment rate are non-negative all over the relevant time horizon.

The first-order conditions (FOCs) for the problem in (7) are given by

$$\frac{1}{C(t)} - q(t) = 0 \tag{9}$$

 $<sup>^{4}</sup>$ In an unpublished note, Farmer (2012) shows that controlling for labour supply does not significantly alter the results achieved in this simplest context. Analytical frameworks in which the social planner controls for the extensive measure of labour supply are developed by Merz (2005), Andolfatto (2006) and Chen at al. (2011).

$$-(1-\alpha)Sq(t)(\Phi(t))^{\alpha} + \theta B \frac{w(t)}{(\Psi(t))^{1-\theta}} = 0$$
(10)

$$\dot{q}(t) = q(t) \left(\rho - \frac{\alpha S}{\left(\Phi(t)\right)^{1-\alpha}} + \delta\right)$$
(11)

$$\dot{w}(t) = w(t)\left(\rho + \sigma + (1 - \theta)B(\Psi(t))^{\theta}\right) - (1 - \alpha)Sq(t)(\Phi(t))^{\alpha}$$
(12)

$$\lim_{t \to \infty} \exp\left(-\rho t\right) q\left(t\right) K\left(t\right) = 0 \tag{13}$$

$$\lim_{t \to \infty} \exp\left(-\rho t\right) w\left(t\right) L\left(t\right) = 0 \tag{14}$$

where q(t) and w(t) are the costate variables associated, respectively, to the capital accumulation constraint and to the employment dynamics.

The infratemporal relationships in eq.s (9) and (10) hold in each instant and they represent, respectively, the FOCs with respect to consumption and the fraction of employed workers allocated in recruiting. In detail, the former states that the marginal utility of consumption must be equal to the marginal contribution of capital to households' utility, whereas the latter implies that the marginal contribution of labour to output production must be equal to its marginal contribution to the matching process (cf. Chen et al. 2011). Moreover, the intertemporal relationships in eq.s (11) and (12) convey the optimal trajectories of the two costate variables. Furthermore, the two endpoint limits on the value of the two state variables in (13) and (14) are the required transversality conditions.

The expressions in eq.s (9) - (12) can be exploited to derive the optimal dynamics of the two control variables chosen by the social planner. Formally speaking, differentiating eq. (9) with respect to time and exploiting the differential equation in (11), it is possible to obtain the Euler equation for households' consumption – or the Ramsey (1928) rule – whose actual expression is given by

$$\dot{C}(t) = C(t) \left(\frac{\alpha S}{\left(\Phi(t)\right)^{1-\alpha}} - \delta - \rho\right)$$
(15)

In a rather conventional way, the differential equation in (15) implies that the growth rate of households' consumption is positive (negative), whenever the marginal productivity of capital adjusted for its depreciation rate is higher (lower) than the discount rate (cf. Cass, 1965, 1966).

Following a similar strategy, it also possible to find the implied Euler equation for V(t). First, differentiating eq. (10) with respect to time, leads to the following expression:

$$(1-\alpha)Sq(t)(\Phi(t))^{\alpha}\left(\frac{\dot{q}(t)}{q(t)} + \alpha\frac{\dot{\Phi}(t)}{\Phi(t)}\right) = \frac{\theta Bw(t)}{\left(\Psi(t)\right)^{1-\theta}}\left(\frac{\dot{w}(t)}{w(t)} - (1-\theta)\frac{\dot{\Psi}(t)}{\Psi(t)}\right)$$
(16)

Second, according to the results in eq.s (9) - (12), eq. (16) reduces to

$$\alpha \frac{\dot{\Phi}(t)}{\Phi(t)} + (1-\theta) \frac{\dot{\Psi}(t)}{\Psi(t)} = \sigma + \frac{\alpha S}{\left(\Phi(t)\right)^{1-\alpha}} - \delta + \frac{B\left((1-\theta)\Psi(t) - \theta\right)}{\left(\Psi(t)\right)^{1-\theta}}$$
(17)

Third, relying on eq.s (3) and (6), the growth rates of  $\Phi(t)$  and  $\Psi(t)$  can be written, respectively, as

$$\frac{\Phi(t)}{\Phi(t)} = \frac{S}{(\Phi(t))^{1-\alpha}} - \delta - \frac{C(t)}{K(t)} - \frac{B(\Psi(t))^{\theta}U(t) - \sigma L(t)}{X(t)} + \frac{V(t)}{X(t)}$$
(18)

$$\frac{\dot{\Psi}(t)}{\Psi(t)} = \frac{\dot{V}(t)}{V(t)} + B\left(\Psi(t)\right)^{\theta} - \sigma \frac{L(t)}{U(t)}$$
(19)

Thereafter, plugging the results in eq.s (18) and (19) into eq. (17), implies that the differential equation for the fraction of workers allocated in recruiting activities is given by

$$\dot{V}(t) = \Lambda\left(t\right) \left(\alpha \left(\frac{C(t)}{K(t)} + \frac{B\left(\Psi\left(t\right)\right)^{\theta}U(t) - \sigma L(t)}{X\left(t\right)}\right) + \frac{(1-\theta)\sigma L(t)}{U(t)} - \frac{\theta B}{\left(\Psi\left(t\right)\right)^{1-\theta}} + \Omega_0\right)$$
(20)

where  $\Lambda(t) \equiv V(t)X(t)/(\alpha V(t) + (1-\theta)X(t))$  and  $\Omega_0 \equiv \sigma - \delta(1-\alpha) \leq 0$ .

Intuitively, considering the evolution of the two state variables, the Euler equation for V(t)in (20) optimally counterbalances – at the margin – the contribution that employed labour gives to output production and to workforce recruitment (cf. Sterk, 2015). Specifically, according, to the expressions in eq.s (1) and (6), the share of workers employed in recruiting activities will increase (decrease) whenever the increase in the employed labour force triggered by matching is higher (lower) than the increase in the optimal fraction of workers allocated to production. Alternatively, V(t) will increase (decrease) when the reduction in L(t) is lower (higher) then the reduction in X(t). Obviously, whenever C(t), V(t), K(t) and L(t) move over time according to, respectively, eq.s (3), (6), (15) and (20), by complying to the transversality conditions in (13) and (14), the implemented allocations are Pareto optimal.

## 4 Steady state

In the model economy described in Section 2, steady-state allocations are defined as the set of quadruplets  $\mathcal{S} := \{C^*, V^*, K^*, L^*\} \in \mathbb{R}^4_+$  such that  $C(C^*, V^*, K^*, L^*) = V(C^*, V^*, K^*, L^*) = K(C^*, V^*, K^*, L^*) = 0$ . In case of asymptotic stability, some elements of that set will be also characterized by the fact that  $\lim_{t \to \infty} C(t) = C^* \wedge \lim_{t \to \infty} V(t) = V^* \wedge \lim_{t \to \infty} K(t) = K^* \wedge \lim_{t \to \infty} L(t) = L^*$ . The unique component of  $\mathcal{S}$  can be easily retrieved by finding the steady-state value of the stock of capital over the fraction of labour allocated in production activities – namely,  $\Phi^*$  – and the steady-state value of the labour market tightness indicator – namely,  $\Psi^*$ .

On the one hand, setting C(t) = 0 in eq. (15), allows us to immediately find that

$$\Phi^* = \left(\frac{\alpha S}{\rho + \delta}\right)^{\frac{1}{1 - \alpha}} \tag{21}$$

where  $\Phi^* \equiv K^* / (L^* - V^*)$ .

The expression in eq. (21) is the modified golden-rule that holds in the model economy under scrutiny; indeed, according to eq. (3), the long-run equilibrium level of the stock of capital over the fraction of workers allocated in production activities that maximizes the corresponding intensive measure of consumption would be given by  $\Phi_{\rm GR}^* \equiv (\alpha S/\delta)^{1/(1-\alpha)}$  which – as long as we assume a positive discounting – is strictly higher than  $\Phi^*$ . See the diagram in Figure 1.

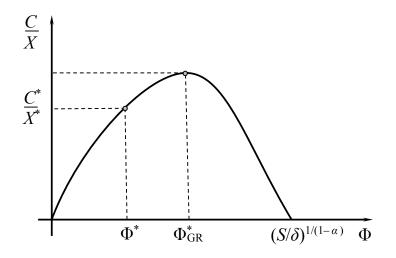


Figure 1: The modified golden-rule

On the other hand, in a steady-state allocation, the expressions for  $q^*/w^*$  implied, respectively by the FOC with respect to V(t) in eq. (10) and the optimal dynamics of w(t) conveyed by eq. (12), lead to the following expression:

$$\rho + \sigma + (1 - \theta) B \left(\Psi^*\right)^{\theta} - \frac{\theta B}{\left(\Psi^*\right)^{1 - \theta}} = 0$$
(22)

where  $\Psi^* \equiv V^* / (1^* - L^*)$ .

According to the hypotheses made above about the eligible values of the involved parameters, the expression in eq. (22) is a hyperbolic continuous function of  $\Psi$  that tends to  $-\infty$  $(+\infty)$  as  $\Psi$  tends to 0  $(+\infty)$ .<sup>5</sup> Consequently, as illustrated in the diagram of Figure 2, there will be a unique value of  $\Psi$  – denoted by  $\Psi^*$  – that represents the steady-state value of the labour market tightness indicator.

<sup>&</sup>lt;sup>5</sup>An alternative – but equivalent – way to derive the expression in eq. (22) is the one to consider the steady-state version of eq. (17) by taking into account the equilibrium value of  $\Phi^*$  conveyed by eq. (21).

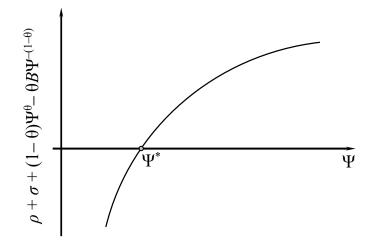


Figure 2: Steady-state determination

It worth noticing that the unique root of eq. (22) is an increasing (decreasing) function of B and  $\theta$  ( $\rho$  and  $\sigma$ ). Consequently, a more (less) impatient social planner will achieve a lower (higher) labour market tightness in the steady-state equilibrium.

Given the long-run values of  $\Phi$  and  $\Psi$ , the unique quadruplet of S can be easily derived. First, setting  $\dot{L}(t) = 0$  in eq. (6) by considering the unique positive root of eq. (22), implies that

$$L^* = \frac{B\left(\Psi^*\right)^{\theta}}{\sigma + B\left(\Psi^*\right)^{\theta}} \tag{23}$$

According to eq. (4), the expression in eq. (23) implies that  $U^* = \sigma / \left(\sigma + B \left(\Psi^*\right)^{\theta}\right)$ . Therefore, in the first-best allocation of the model economy prevailing in the long run, equilibrium (un)employment is not affected neither by the parameters of the production function nor by the rules of capital accumulation (cf. Layard et al. 1991).

Second, setting L(t) = 0 in eq. (6) by taking into account the expression in eq. (23), leads to

$$V^* = \frac{\sigma \Psi^*}{\sigma + B\left(\Psi^*\right)^{\theta}} \tag{24}$$

Third, according to the definition of  $\Phi$ , eq.s (21), (23) and (24) imply that the steady-state level of the capital stock can be written as

$$K^* = \frac{\Phi^* \left( B \left( \Psi^* \right)^{\theta} - \sigma \Psi^* \right)}{\sigma + B \left( \Psi \right)^{\theta}}$$
(25)

Straightforward algebra reveals that in a companion model economy without the labour market frictions implied by eq. (6) in which all the labour force supplied by households is actually used to produce commodities, so that L(t) = 1 for all t, the steady-state value of the capital stock achieved by a social planner endowed with the preferences in eq. (5) would be simply equal to  $\Phi^{*,6}$  Consequently, in our model economy, the fraction of workers allocated in production activities – whose analytical expression according to eq.s (23) and (24) is given by  $X^* = \left(B\left(\Psi^*\right)^{\theta} - \sigma\Psi^*\right)/(\sigma + B\left(\Psi^*\right)^{\theta}) > 0$ , allows us to measure the equilibrium output loss suffered by the society for the presence of attrition in the labour market. Specifically, the matching economy with capital accumulation has an equilibrium output which is  $1 - X^*$ percentage point below the one prevailing in the continuous full-employment economy.

Thereafter, setting K(t) = 0 in eq. (3) by considering the expressions in eq.s (21), (23) and (24), leads to

$$C^* = \frac{S\left(\Phi^*\right)^{\alpha} \left(B\left(\Psi^*\right)^{\theta} - \sigma\Psi^*\right)\Omega_1}{\left(\rho + \delta\right) \left(\sigma + B\left(\Psi^*\right)^{\theta}\right)}$$
(26)

where  $\Omega_1 \equiv \rho + \sigma - \Omega_0 > 0$ .

Given the expressions in eq.s (22) – (25), eq. (26) can be used to assess the likely effects on the optimal equilibrium levels of capital and consumption driven by the parameters that summarize the operation of frictions in the labour market. On the one hand, an increase (a reduction) in the index for the efficiency of matching (B) or an increase (a reduction) in the elasticity of matching with respect to the fraction of workers allocated in recruiting activities ( $\theta$ ), lead to an increase (a reduction) both in the equilibrium market tightness indicator and in equilibrium employment. On the other hand, an increase (a reduction) in the instantaneous job destruction rate ( $\sigma$ ) leads to a reduction (an increase) both in  $\Psi^*$  and in  $L^*$ . The effects triggered by variations in these three labour market parameters on the fraction of workers allocated in recruiting activities are, however, uncertain. Whenever an increase of B or  $\theta$  – or a reduction of  $\sigma$  – are associated to an increase in  $V^*$  which is higher than the consequent increase in  $L^*$ , then the equilibrium levels of capital and consumption fall because of a reduction of the equilibrium fraction of workers allocated in production activities. By contrast, whenever an increase of B or  $\theta$  – or a reduction of  $\sigma$  – are associated to an increase in  $V^*$  which is lower than the increase in  $L^*$  or to a reduction of  $V^*$ , then  $K^*$  and  $C^*$  increase because of rise in  $X^*$ .

# 5 Local dynamics

Exploiting the expressions in eq.s (3), (6), (15) and (20), the local dynamics of C(t), V(t), K(t) and L(t) around the unique stationary solution defined by eq.s (23) – (26) is conveyed by the following  $4 \times 4$  linear system:

 $<sup>^6{\</sup>rm Formal}$  details are available from the author upon reasonable request.

$$\begin{pmatrix} \dot{C}(t) \\ \dot{V}(t) \\ \dot{K}(t) \\ \dot{L}(t) \end{pmatrix} = \begin{bmatrix} 0 & -(1-\alpha) S (\Phi^*)^{\alpha} \Omega_1 & -\frac{(1-\alpha)(\rho+\delta)\Omega_1}{\alpha} & (1-\alpha) S (\Phi^*)^{\alpha} \Omega_1 \\ \frac{\alpha}{\Phi^* \Gamma(\Psi^*)} & \frac{\theta B}{(\Psi^*)^{1-\theta}} & -\frac{\Omega_1}{\Phi^* \Gamma(\Psi^*)} & j_{2,4} \\ -1 & -(1-\alpha) S (\Phi^*)^{\alpha} & \rho & (1-\alpha) S (\Phi^*)^{\alpha} \\ 0 & \frac{\theta B}{(\Psi^*)^{1-\theta}} & 0 & -(1-\theta) B (\Psi^*)^{\theta} - \sigma \end{bmatrix} \begin{pmatrix} C(t) - C^* \\ V(t) - V^* \\ K(t) - K^* \\ L(t) - L^* \end{pmatrix}$$

$$(27)$$

where  $\Gamma(\Psi^*) \equiv \alpha - (1 - \theta) \left( \left( \sigma - B(\Psi^*)^{-(1-\theta)} \right) / \sigma \right) > 0.$ The non-explicit element in the second row of the Jacobian matrix in eq. (27) can be written

The non-explicit element in the second row of the Jacobian matrix in eq. (27) can be written as follows

$$j_{2,4} \equiv \frac{\theta B \left( B \left( \Psi^* \right)^{-(1-2\theta)} - \sigma \left( \Psi^* \right)^{\theta} \left( 1 + \alpha \left( 1 - \theta \right) \right) \right) + (1-\theta) \left( B \left( \Psi^* \right)^{\theta} - \sigma \Psi^* \right) \left( \sigma + B \left( \Psi^* \right)^{\theta} \right)}{\sigma \Gamma \left( \Psi^* \right)}$$
(28)

Taking a look at the expressions in (27) and (28), the dynamic properties of the unique component of S found in Section 3 appear difficult to be assessed analytically. The local existence and the convergence of the implied dynamic paths, however, are a direct consequence of the turnpike property of optimal growth models; indeed, given the initial conditions for Kand L, the social planner problem in (7) consists in discounting at a positive rate a concave instantaneous utility function over an infinite horizon under two convex dynamic constraints. Therefore, in order to verify the transversality conditions in (13) and (14), the unique component of S will exhibits a saddle-path dynamics which implies the asymptotic convergence of all the endogenous variables (cf. Cass, 1966). Formally speaking, this means that the Jacobian matrix in (27) needs to have two positive and diverging roots associated to households' consumption and to the fraction of employed workers allocated in recruiting activities as well as two negative and converging roots – say  $\lambda_1$  and  $\lambda_2$  – associated, respectively, to the stock of capital and to the whole employed labour.

Suppose that  $\mathbb{V}_1(\lambda_1) \in \mathbb{R}^4$  and  $\mathbb{V}_2(\lambda_2) \in \mathbb{R}^4$  are, respectively, the eigenvectors associated to  $\lambda_1$  and  $\lambda_2$ . Thereafter, the evolution of C(t), V(t), K(t) and L(t) over time is given by

$$\begin{pmatrix} C(t) \\ V(t) \\ K(t) \\ L(t) \end{pmatrix} = \begin{pmatrix} C^* \\ V^* \\ K^* \\ L^* \end{pmatrix} + \begin{bmatrix} \frac{v_{1,1}}{v_{1,3}} & \frac{v_{2,1}}{v_{2,4}} \\ \frac{v_{1,2}}{v_{1,3}} & \frac{v_{2,2}}{v_{2,4}} \\ 1 & 0 \\ 0 & 1 \end{bmatrix} \begin{pmatrix} \exp(\lambda_1 t) \left(\overline{K} - K^*\right) \\ \exp(\lambda_2 t) \left(\overline{L} - L^*\right) \end{pmatrix}$$
(29)

where  $v_{i,j}$  is the *j*-th element of  $\mathbb{V}_i(\lambda_i)$ .

After a proper discretization of time, the linear expression in (29) will be the analytical device for the numerical experiments carried out in Section 7.

#### 6 A decentralized version

The existence of a centralized Pareto-optimal solution raises the issue of exploring what may happen in a decentralized setting in which some atomistic agents take their decisions on the basis of market signals by ignoring the impact of their maximizing choices on aggregate variables (cf. Masters, 1998).

Relying on the building blocks laid down in Section 2, a decentralized version of our capital accumulation model with labour market frictions can be obtained by assuming the contemporaneous presence of two distinct players that take their decisions in a simultaneous manner by taking as given market prices and matching ratios. On the one side, I assume that there is a finite number of identical households endowed with the preferences implied by eq. (5) that choose their flow of consumption by complying to a wealth-accumulation constraint and observing – just like the realization of an exogenous shock – the evolution over time of the fraction their employed members. Consequently, exactly as it happens in the centralized version of the model, there will be no congestion effects on the labour market driven by households' decisions.

On the other side, I consider a finite number of identical firms endowed with the production technology described in eq. (2) that choose the fraction of workers allocated in recruiting activities and the amount of capital to employ with the aim of maximizing the discounted flow of their profits under the intertemporal constraint implied by the law of employment dynamics. Since the representative firm takes the labour market tightness indicator as given, the decentralized choice of the fraction of workers to allocate in recruiting activities may be subject to congestion effects. In the remainder of this section, I develop the household's and the firm's problem, and I discuss under which conditions such a decentralized economy delivers Pareto optimal trajectories which are consistent with perfect competition in the market for goods.

On the consumption side, denoting its wealth by A(t), the representative household's problem can be written as

$$\max_{\mathcal{C}_{\mathrm{H}}\in\mathcal{A}_{0}^{\mathrm{H}}} \int_{t=0}^{\infty} \exp\left(-\rho t\right) \left(\ln C\left(t\right)\right) dt$$
s.to
$$A(t) = A\left(t\right) R\left(t\right) + W(t)L(t) + \Pi(t) - C(t)$$

$$\dot{L}\left(t\right) = (1 - L(t))\Gamma\left(\Psi(t)\right) - \sigma L\left(t\right)$$

$$A\left(0\right) = \overline{A}, \quad L(0) = \overline{L}$$
(30)

where  $C_{\rm H} \equiv C(\cdot)$  is its set of control functions,  $\mathcal{A}_0^{\rm H}$  is the set of its admissible control strategies, R(t) is the instantaneous real return on wealth, W(t) and  $\Pi(t)$  are, respectively, the real wage rate and the profit paid by the representative firm,  $\Gamma(\Psi(t))$  is the probability to find a job for a jobless worker belonging to the household itself, whereas  $\overline{A} > 0$  is the initial value of wealth.

Similarly to  $\mathcal{A}_0$ , the set of all admissible control strategies for the household starting from the initial pair  $\{0, \overline{A}\}$  is defined as

$$\mathcal{A}_{0}^{\mathrm{H}} := \left\{ \mathcal{C}_{\mathrm{H}} \in \mathbb{L}_{\mathbf{loc}}^{1} \left( \mathbb{R}_{+}; \mathbb{R}_{+} \right) : A(t) > 0 \quad \forall t \in \mathbb{R}_{+} \right\}$$
(31)

Considering that the household takes as given R(t), W(t) and the whole employment dynamics, the FOCs for the problem in (30) are simply the following:

$$\frac{1}{C(t)} - q_{\rm H}(t) = 0 \tag{32}$$

$$\dot{q}_{\rm H}(t) = q_{\rm H}(t) \left(\rho - R(t)\right)$$
 (33)

$$\lim_{t \to \infty} \exp\left(-\rho t\right) q_{\rm H}\left(t\right) A\left(t\right) = 0 \tag{34}$$

where  $q_{\rm H}(t)$  is the costate variable associated to the wealth accumulation constraint.

The infratemporal relationship in eq. (32) is the FOC with respect to consumption and it is qualitatively identical to the one found in the centralized economy. Moreover, the intertemporal relationship in eq. (33) conveys the optimal trajectory of the costate variable and – as I will maintain below – its adherence to the social planner counterpart is strictly conditioned by the determinants of the return on wealth. In addition, (34) is the transversality condition for the household's problem.

Differentiating eq. (32) with respect to time and exploiting the differential equation in (33), it is possible to obtain the Euler equation for the household' consumption that holds in the decentralized economy whose analytical expression given by

$$C(t) = C(t)(R(t) - \rho) \tag{35}$$

On the production side, the problem of the representative firm that rents the existing stock of capital from the household can be written as

$$\max_{\mathcal{C}_{F}\in\mathcal{A}_{0}^{F}} \int_{t=0}^{\infty} \exp\left(-\rho t\right) \Pi(t) dt$$
s.to
$$\dot{L}(t) = V(t)\Delta\left(\Psi(t)\right) - \sigma L(t)$$

$$L(0) = \overline{L}$$
(36)

where  $C_{\rm F} \equiv \begin{pmatrix} K(\cdot) & V(\cdot) \end{pmatrix}$  is its set of control functions,  $\Pi(t) \equiv Y(t) - W(t) - (R(t) + \delta) K(t)$  is its instantaneous profit, whereas  $\Delta(\Psi(t))$  is the recruiting effectiveness of workers not engaged in production activities (cf. Eriksson, 1997; Pissarides, 2000).<sup>7</sup>

<sup>&</sup>lt;sup>7</sup>The firm is assumed to pay workers employed in different activities with the same wage. As I show in Appendix, if it could be possible to pay workers according to the actual activity in which they are allocated, the real wage received by the ones employed in recruiting would be equal to zero because they do not directly contribute to produced output. The uniform wage treatment assumed in the household's and the firm's problem pinned down in (30) and (36) can be thought as the upshot of a trade union agreement against wage discrimination (cf. Card, 2001).

The set of all admissible control strategies for the firm starting from the initial pair  $\{0, \overline{L}\}$  is defined as

$$\mathcal{A}_{0}^{\mathrm{F}} := \left\{ \mathcal{C}_{\mathrm{F}} \in \mathbb{L}_{\mathbf{loc}}^{1} \left( \mathbb{R}_{+}; \mathbb{R}_{+}^{2} \right) : L(t) > 0 \quad \forall t \in \mathbb{R}_{+} \right\}$$
(37)

Considering that the firm takes as given W(t) and  $\Delta(\Psi(t))$ , the FOCs for the problem in (36) are given by

$$\frac{\alpha S}{\left(\Phi\left(t\right)\right)^{1-\alpha}} - R\left(t\right) - \delta = 0 \tag{38}$$

$$-(1-\alpha) S \left(\Phi\left(t\right)\right)^{\alpha} + w_{\rm F}\left(t\right) \Delta\left(\Psi(t)\right) = 0$$
(39)

$$\dot{w}_{\rm F}(t) = w_{\rm F}(t) \left(\rho + \sigma\right) - (1 - \alpha) S \left(\Phi(t)\right)^{\alpha} + W(t)$$
 (40)

$$\lim_{t \to \infty} \exp\left(-\rho t\right) w_{\rm F}\left(t\right) L\left(t\right) = 0 \tag{41}$$

where  $w_{\rm F}$  is the costate variable associated with the employment evolution constraint of the firm.

Eq. (38) is the FOC with respect to the employed capital and it trivially states that the marginal productivity of employed capital must be equal to its user cost. Eq. (39) is the FOC with respect to fraction of workers allocated in recruiting activities and its expression is quite different from the corresponding one – namely, eq. (10) – that holds in the social planner problem. Specifically, according to eq. (39) – in each instant – the firm sets the value of V(t) by omitting to consider the contribution of employed capital to household's utility, as well as the congestion effect driven by putting additional workers in its recruiting department. Similar arguments hold true also for the intertemporal relationship in eq. (40) that conveys instead the optimal trajectory of the costate variable. Such a differential equation reveals that the determinants of the real wage rate are essential to replicate the Pareto optimal trajectories generated in the centralized model economy. Furthermore, (41) is the transversality condition for the firm's problem.

As I argued above, in a non-centralized setting agents take their optimal decisions on the account of market signals. Consequently, it may be reasonable to assume that in the background of the decentralized economy there is an asset market in which the supply of wealth from the household meets the demand for productive capital from the firm. The equilibrium condition for such a market will be given by

$$A(t) = K(t) \quad \text{for all } t \tag{42}$$

Everything else being equal, given the expressions in eq.s (3), (15) and (35), the marketclearing condition in eq. (42) implies that whenever the return on wealth is equal to the marginal productivity of capital net of its depreciation rate as implied by eq. (38), the stock of wealth and households' consumption move over time, respectively, as the stock of capital and the flow of consumption generated by the solution of the social planner problem. In other words, whenever it holds true that

$$R(t) = \frac{\alpha S}{\left(\Phi\left(t\right)\right)^{1-\alpha}} - \delta \tag{43}$$

the differential equations for A(t) and C(t) in the decentralized economy may replicate the Pareto optimal dynamics of the stock of capital and consumption derived in Section 3.

Unfortunately, the market-clearing argument exploited for the asset market cannot be repeated for labour demand and labour supply; indeed, the presence of frictions rules out the possibility to assume the functioning of a labour market through which the household and the firm may coordinate their actions by observing a price. Nevertheless, it is worth noticing that if the matching probabilities for households and firms are defined as in Section 2, namely, if  $\Gamma(\Psi(t)) \equiv B(\Psi(t))^{\theta}$  and  $\Delta(\Psi(t)) \equiv B(\Psi(t))^{-(1-\theta)}$ , then the differential equation for total employment is the same in the decentralized as well as in the centralized economy. Consequently, allowing market clearing in the asset market with the implied pricing rule of eq. (43), the decentralized economy exactly retraces the same trajectories chosen by the social planner in a centralized setting whenever the expression for the real wage plugged into the individual problems in (30) and (36) implies a differential equation for the share of workers allocated in recruiting activities equivalent to the expression in eq. (20). In this way, the prevailing real wage rate will internalize all the external effects that the individual firm does not consider when it sets the fraction of workers allocated in recruiting activities (cf. Diamond, 1982; Hosios, 1990).

In a non-stationary environment, the actual expression for W(t) that leads the firm to choose instant-by-instant the first-best value of the fraction of workers allocated in recruiting activities can be retrieved by following a procedure similar to the one implemented in Section 3 to derive  $\dot{V}(t)$ . First, differentiating eq. (39) with respect to time leads to the following expression:

$$\alpha \left(1-\alpha\right) S \left(\Phi\left(t\right)\right)^{\alpha} \frac{\dot{\Phi}\left(t\right)}{\Phi\left(t\right)} = B \frac{w_{\rm F}\left(t\right)}{\left(\Psi\left(t\right)\right)^{1-\theta}} \left(\frac{\dot{w}_{\rm F}\left(t\right)}{w_{\rm F}\left(t\right)} - \frac{\dot{\Psi}\left(t\right)}{\Psi\left(t\right)}\right)$$
(44)

Second, according to the results in eq.s (39) and (40), eq. (44) reduces to

$$\alpha \frac{\dot{\Phi}(t)}{\Phi(t)} + (1-\theta) \frac{\dot{\Psi}(t)}{\Psi(t)} = \rho + \sigma + B \frac{W(t) - (1-\alpha) S(\Phi(t))^{\alpha}}{(1-\alpha) S(\Phi(t))^{\alpha} (\Psi(t))^{1-\theta}}$$
(45)

Thereafter, exploiting the definitions of the growth rates of  $\Phi(t)$  and  $\Psi(t)$  in eq.s (18) and (19), the expression in eq. (45) delivers the same differential equation for V(t) implied by the solution of the social planner problem if and only if the real wage paid to employed workers by the representative firm is equal to

$$W(t) = (1 - \alpha) S \left(\Phi(t)\right)^{\alpha} \left( (1 - \theta) \left(1 + \Psi(t)\right) + \frac{\left(\Psi(t)\right)^{1 - \theta} \left(R(t) - \rho\right)}{B} \right)$$
(46)

Although derived in a different manner, the expression in eq. (46) corresponds to the outcome of an efficient bargaining process in which the representative firm takes a fraction  $\theta$  of the total surplus that – in present setting, where the representative household is assumed to take the remaining  $1 - \theta$  – amounts to C(t)w(t) units of output in each instant (cf. Chen et al. 2011).<sup>8</sup> Whenever capital is remunerated at its net marginal productivity, such a wage support reveals that the Pareto efficiency of firm's choices requires a real wage rate which is directly proportional to the elasticity of the labour input in the production technology, to the overall efficiency of production, to the stock of capital over the fraction of labour allocated in production activities but – at the same time – positively indexed to the labour market tightness indicator and to the return on wealth.<sup>9</sup>

The wage support in eq. (46) allows the representative firm to obtain non-negative profits all over its optimization horizon. If we assume that the market for goods is competitive, however, then a positive flow of profits is possible only in the short run before the achievement of the steady-state solution, whereas in the long-run its the value of  $\Pi(t)$  needs to vanish to prevent the entry of additional firms. In order to show under which conditions the market for goods meets the mentioned requirement for perfect competition, it is worth noticing that under the pricing assumption of eq. (43), the instantaneous profit of the representative firm can be written as

$$\Pi(t) = \left(\overline{W}(t) - W(t)\right)L(t) \tag{47}$$

where  $\overline{W}(t) \equiv ((1-\alpha) S(\Phi(t))^{\alpha} (L(t) - V(t)))/L(t)$  can be dubbed as the competitive real wage rate (cf. Chen et al. 2011).

According to the expression in eq. (47), in the long run the flow of profits of the representative firm tend to vanish whenever  $\lim_{t\to\infty} \overline{W}(t) - W(t) = 0$ . Given the results in eq.s (23), (24) and (35), the asymptotic behaviour of the competitive wage and the one of the wage support in eq. (46) tend to be the same whenever it holds

$$\sigma + (1 - \theta) B \left(\Psi^*\right)^{\theta} - \frac{\theta B}{\left(\Psi^*\right)^{1 - \theta}} = 0$$
(48)

A straightforward comparison of eq.s (48) and (22) reveals that the long-run condition for a competitive market for goods is met if and only if the common value of the discount rate tends to zero. In this direction, aiming at evaluating the welfare of future generations in the context of climate change, Cline (1992) and Stern (2008) suggest values of  $\rho$  fairly close to zero in order to overcome the ethical concerns raised by Ramsey (1928) in his seminal contribution on optimal saving (cf. Nordhaus, 1994). Nevertheless, remaining on a positive ground and considering values of  $\rho$  strictly higher than zero, we can conclude that the real wage rate that implements efficient allocations is always below the competitive wage defined in eq. (47) so that

 $<sup>^{8}\</sup>mathrm{The}$  splitting-the-surplus condition is derived in Appendix.

<sup>&</sup>lt;sup>9</sup>A positive relationship between wages and labour market tightness seems to hold true in many advanced economies (cf. Duval, et. al. 2022).

the flow of profits of the representative firm is persistently positive. Consequently, while the capital and the labour market achieve – in isolation – a first-best allocation, the non-Walrasian features of the latter spill over in the market for goods by generating a persistent rent for the firm (cf. Brzustowski et al. 2018).

From an economic point of view, the analytical result conveyed by eq. (48) can be easily rationalized. In the long-run, the profit of the representative firm tends to coincide with its value which is given – in turn - by the discounted value of the marginal productivity of capital net of depreciation. According to the Euler equations in (15) and (35) that value tends to vanish exactly when there is no discounting of future streams of utility and profits. In other words, a vanishing value of  $\rho$  is the requirement that generates the capitalization effect on the value of the single firm which is consistent with a long-run equilibrium of a competitive industry (cf. Aghion and Howitt, 1994; Hall, 2017).

# 7 Numerical properties

Here I explore the numerical properties of the theoretical framework outlined above.<sup>10</sup> In that direction, the model economy is calibrated by taking as reference the US economy (cf. Chen et al. 2011). Specifically, the elasticity of produced output with respect to capital ( $\alpha$ ) entering the production function in eq. (2) and the depreciation rate of capital ( $\delta$ ) collected in eq. (3) are set at the same values chosen by Kydland and Prescott (1982). Moreover, the values of the elasticity of matching with respect to recruiting efforts ( $\theta$ ) and the job destruction rate ( $\sigma$ ) in eq. (6) are fixed according to the estimations retrieved by Shimer (2005). Furthermore, the value of the discount rate entering in the utility function ( $\rho$ ) in eq. (5) is set at the point value suggested by Itskhoki and Moll (2019) and Nordhaus (1994). In addition, the productivity index entering the production function (S) is normalized to 1 whereas the corresponding index entering the matching function (B) is set in order to convey an equilibrium unemployment rate equal to 5%, a figure that is consistent with the long-run US unemployment rate (cf. Guerrazzi, 2015, 2023). The description of the model parameters and their baseline values are collected in Table 1.

 $<sup>^{10}\</sup>mathrm{The}$  MATLAB code can be downloaded from the following link:

https://drive.google.com/file/d/1HjVDbsWj0VwSxd3fa1VyIaQgstldWsQc/view?usp=sharing

PARAMETER	DESCRIPTION	VALUE
S	Index of production efficiency	1
В	Index of matching efficiency	2.54
α	Output elasticity with respect to capital	0.36
θ	Matching elasticity with respect to recruiting	0.28
δ	Depreciation rate of capital	0.025
ρ	Discount rate	0.03
σ	Job destruction rate	0.10

 Table 1: Baseline calibration

As shown in the figures of Table 2, the baseline calibration reported in Table 1 has many interesting implications for the optimal growth model with labour market frictions under examination. First, in the steady-state equilibrium, 1.87% of the available labour force is allocated in recruiting activities, whereas 16.36% of produced output is saved and invested in new productive capital. The former figure implies that the share of labour costs spent in recruiting amounts to 1.85%, a figure which is fairly close to the average value of 2.5% observed among US firms according to the National Employer Survey (cf. Villena-Roldàl, 2010). Second, recalling that in a frictionless economy the equilibrium stock of capital would be equal to  $\Phi^* = 18.8324$ , the steady-state values of capital, output and consumption are 7.26% lower in our model economy with labour market frictions and equilibrium unemployment. Third, while the equilibrium capital share coincides with the elasticity of output with respect to capital, the equilibrium labour share is equal to 0.6363 which is slightly lower than  $1 - \alpha$  because not all the employed labour contributes to output production.<sup>11</sup> Moreover, the eigenvalue associated to capital adjustments is much lower, in modulus, than the one associated to labour adjustments. Consequently, the out-of-equilibrium adjustments of capital/wealth and consumption are much slower than the ones involving employment and the fraction of employed workers allocated in recruiting activities.<sup>12</sup>

<sup>&</sup>lt;sup>11</sup>Obviously, the product would be exhausted if workers allocated in productive activities were paid according to their marginal productivity while those allocated in recruitment received no wages.

<sup>&</sup>lt;sup>12</sup>The value retrieved for  $\lambda_1$  is of the same order of magnitude of the convergent root usually retrieved in the standard Ramsey model (e.g. Barro and Sala-i-Martin, 2004).

VARIABLE	DESCRIPTION	VALUE
$Y^*$	Output	2.6823
$C^*$	Consumption	2.2434
$K^* = A^*$	Capital/Wealth	17.5569
$L^*$	Employment	0.9500
$X^*$	Workers allocated in production activities	0.9323
$V^*$	Workers allocated in recruiting activities	0.0178
$W^*$	Wage	1.7967
$R^*$	Return on wealth	0.0300
$\lambda_1$	Eigenvalue associated to capital adjustments	-0.0537
$\lambda_2$	Eigenvalue associated to labour adjustments	-2.0707

Table 2: Steady-state values and convergent eigenvalues

Taking values of  $\overline{K}$  and  $\overline{L}$  one percent above their steady-state references, the saddle-path trajectories of the four quantities the model economy are illustrated in the two panels of Figure 3.

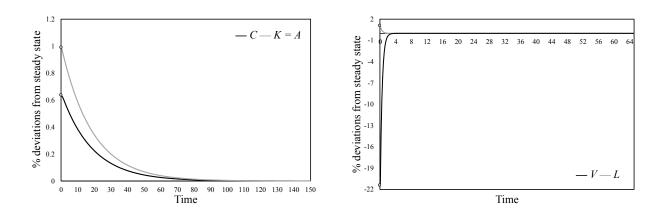


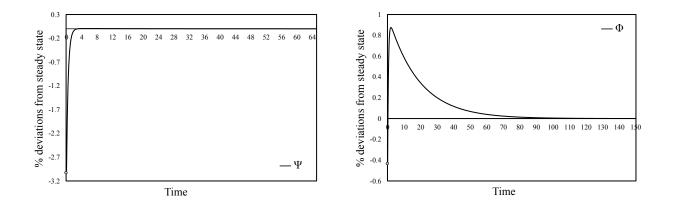
Figure 3: Saddle-path dynamics of quantities

On the one hand, the diagram on the left-hand-side of Figure 3 shows that when capital overshoots its steady-state value by 1%, households' consumption jumps only 0.62% above its equilibrium value and then the two tend to converge towards their long-run references by moving in the same direction. Such a pro-cyclical pattern in which the deviations of C from its steady state are always lower than the corresponding deviations of capital/wealth mirrors the risk aversion underlying the households' preferences in eq. (5) and it is in line with the textbook Ramsey model (e.g. Barro and Sala-i-Martin, 2004).

On the other hand, the diagram on the right-hand-side shows that when the whole labour input overshoots its steady-state value by 1%, the fraction of employed workers allocated in recruiting activities jumps 21.48% below its equilibrium value and then the two tend to converge towards their long-run references in a shorter time with respect to capital and consumption.

Considering the definition of unemployment given in eq. (4), this means that the fraction of employed workers allocated in recruiting activities and the fraction of jobless workers tend to converge towards their long-run references by moving in the same direction.<sup>13</sup> This pattern replicates the overshooting – or forward-looking – feature of vacancies displayed by the textbook matching model. In other words, if unemployment is expected to rise (fall) from its initial value, the return form allocating workers in recruiting activities is lower (higher) than the anticipated return during the adjustment process. This is because at lower (higher) unemployment rates, the recruiting effectiveness of labour is lower (higher) as well. Therefore, as illustrated in the right-hand-side panel of Figure 3, in the starting period of time, there will be the tendency to allocate a lower (higher) fraction of workers in recruiting activities with respect to the share expected in equilibrium (cf. Pissarides, 2000, Chapter 1).

The dynamic patterns described above reveal that the optimal growth model with labour market frictions developed in this paper merges the out-of-equilibrium adjustments of conventional models with capital accumulation and matching frictions. Nevertheless, considering the way in which the production and the matching technology are linked each other, some intriguing differences can be retrieved in the out-of-equilibrium adjustments of some critical ratios. Specifically, while the plots on the right-hand-side panel of Figure 3 imply monotonic adjustments for the labour market tightness indicator – denoted by  $\Psi(t)$  – as it happens in the standard matching model, the same does not hold true for the intensive measure of productive capital – denoted instead by  $\Phi(t)$ . In other words, the undershooting undertaken by the fraction of employed workers allocated in recruiting activities implies that the stock of productive capital over the fraction of employed workers allocated in output production adjusts towards its long-run value in a non-monotonic manner. Taking the same initial conditions used to track the diagrams in Figure 3, such a conjecture is tested in the two panels of Figure 4 in which are plotted the implied trajectory of the labour market tightness indicator and the one of the intensive measure of productive capital.

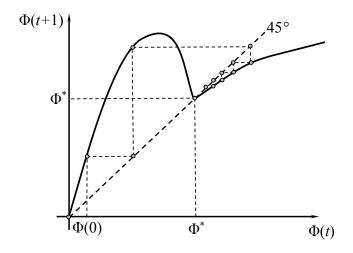


**Figure 4:** The implied dynamics of  $\Psi$  and  $\Phi$ 

<sup>&</sup>lt;sup>13</sup>Moreover, according to the break-down of total employment in eq. (1), L and X will display the same dynamic behaviour.

Recalling that K(t) and L(t) are assumed to start 1% above their steady-state values, the plot in the left-hand-side of Figure 4 shows that at the beginning of its adjustment process  $\Psi(t)$ undershoots its long-run value by 3.01% and then it monotonically converges to its steady-state reference (cf. Pissarides, 2000). By contrast, the plot on the right-hand-side shows that  $\Phi(t)$ follows a non-monotonic adjustment process which is at odds with respect to the monotonic path tracked by the stock of capital in unit of effective labour within the textbook Ramsey model (cf. Barro and Sala-i-Martin, 2004). Specifically, at the beginning, the stock of capital over the fraction of workers allocated in production activities undershoots its long-run equilibrium value by 0.42%, it quickly goes up until it overshoots its state-state reference by 0.87%, and then it monotonically converges to its stationary level. This kind of dynamic behaviour is strictly related to the overshooting of the fraction of employed workers allocated in recruiting activities documented above; indeed, at the beginning of the adjustment process, the reduction of V(t)is so strong that – given the prevailing values of L(t) – the decrease observed in the fraction of employed workers allocated in production activities – labelled with X(t) – is higher than the reduction of the overall capital stock, and this obviously pushes  $\Phi(t)$  upwards. Thereafter, the monotonic adjustment of the stock of capital in units of effective labour towards its steady-state equilibrium begins when X(t) starts to approach its long-run value.

The overshooting of the long-run value of  $\Phi$  tracked in the right-hand-side panel of Figure 4 is consistent with recent findings on the non-linearity of the growth process observed in many countries (cf. Fiaschi and Lavezzi, 2007). Specifically, as illustrated in the discretized phase diagram of Figure 5, our optimal growth model with labour market frictions implies that in the region from 0 to  $\Phi^*$  the intensive measure of the capital stock tends to increase at sustained rates that lead the actual value of  $\Phi$  – and the value of output per worker – to exceed for a while their long-run references. Thereafter, this tendency is reversed and there is a phase of monotonic contraction that leads the intensive measure of the stock of capital to converge towards  $\Phi^*$ . Such a dynamic pattern that merely follows from the optimal adjustments of the state and control variables of our capital accumulation model with equilibrium unemployment is also consistent with the degrowth transition towards a steady-state economy often claimed by environmental economists; indeed, within this literature, the long-run equilibrium may be achieved after a period of contraction that follows a phase of sustained expansion (cf. O'Neill, 2012).



**Figure 5:** The discretized dynamics of  $\Phi$ 

In the same way as it happens on right-hand-side panel of Figure 4, the stylized phase portrait in Figure 5 shows that whenever  $\Phi$  starts below  $\Phi^*$ , it tends to increase by overshooting its long-run reference before starting its convergence process. By contrast, whenever the initial value of  $\Phi$  is above  $\Phi^*$  the intensive measure of the productive capital stock monotonically converges towards its long-run value. Consequently, measuring time along the natural scale, that is, taking  $t \in \mathbb{N}$ , the optimal adjustments of the endogenous variables are able to generate a kink in the relationship between  $\Phi$  and its lagged value just in correspondence of  $\Phi^*$  even without any change in technologies and/or preferences.

The baseline calibration in Table 1 collects a positive discount rate of 3 percent which is mirrored by in the equilibrium return on wealth in Table 2. Consequently, according to the analytical results presented in Section 7, in this case we should observe persistently positive profits which are inconsistent with perfect competition in the market for goods. In order to verify the reliability of that pattern, the two panels of Figure 6 plot the trajectories of the net return on wealth conveyed by eq. (43), the one of the wage support that implements efficient allocations in eq. (46) and the one of the firm's profits implied by eq. (47).

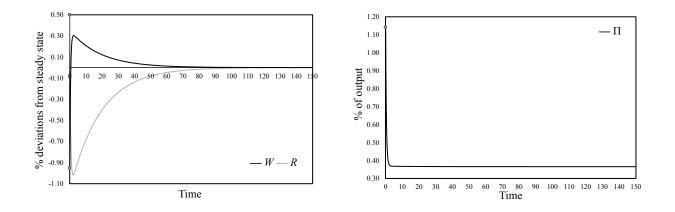


Figure 6: The implied dynamics of market prices and profits

The diagram on the left-hand-side panel of Figure 6 shows that the return on wealth and the wage tend to move in opposite directions during their adjustment process exactly as it happens in the text-book Ramsey model (cf. Barro and Sala-i-Martin, 2004). Specifically, such a diagram reveals that at the beginning of the adjustment process R (W) overshoots (undershoots) its long-run value by 0.49% (0.94%), it quickly goes below (above) its equilibrium reference by 1.01% (0.30), and then it converges towards its steady-state. Taking a look at the right-hand-side panel of Figure 3, it is worth noticing that for most of its transitional path, the real wage rate that implement efficient allocations moves in the same direction of total employment by displaying lower deviations from its long-run mean. Obviously, this is consistent with the available empirical business-cycle evidence according to which real wages are mildly pro-cyclical and less volatile than (un)employment (cf. Merz, 1995; Andolfatto, 1996; Shimer, 2005). Moreover, the diagram on the right-side panel of Figure 6 confirms the analytical results derived above; indeed, the profits of the firm are persistently positive and they converge to a value of 0.36% of produced output, a figure consistent with the calibrated value of the elasticity of output with respect to capital.

I close my computational experiments by showing what happens in the model economy when the baseline calibration of Table 1 is modified by considering a vanishing value of the discount rate. As I argued in the previous Section, values of  $\rho$  very close to zero should lead the decentralized economy in which hold the pricing rules conveyed by eq.s (43) and (46) to fulfill the long-run features of a competitive market for goods according to which profits tend to vanish by discouraging the entrance of new firms. In order to verify such a proposition, leaving unaltered the values of all the remaining parameters and the initial conditions exploited to plot the trajectories in Figures 3 and 4, Figure 7 illustrates the path of firm's profits by setting  $\rho$ equal to  $10^{-4}$ .

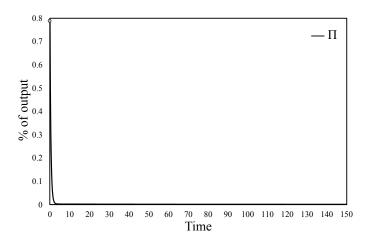


Figure 7: The dynamics of firm's profits with  $\rho = 10^{-4}$ 

The plot of Figure 7 shows that at the beginning of the adjustment process firm's profits amount about 0.78% of produced output. Obviously, according to eq. (47), this means that

the wage that implements efficient allocations is initially lower than the competitive wage by allowing the representative firm to start with positive profits. Just after a handful of instants, however, profits tend to vanish because  $\overline{W}$  and W tend to coincide each other in a long run perspective. Such a dynamic pattern corroborates the analytical finding derived in Section 6 according to which vanishing values of the discount rate are actually consistent with perfect competition in the market for goods.

## 8 Concluding remarks

In this paper, I developed an optimal growth model with capital accumulation and labour market frictions. Specifically, assuming that vacancies are posted by means of labour instead of output, I augmented the traditional setting à la Ramsey with an additional intertemporal equation that describes the law of movement of employment (cf. Farmer, 2013; Guerrazzi, 2015). Relying on that framework, I shown that the forward-looking behaviour of recruiting efforts lead the capital stock per efficiency unit of productive labour to converge towards its stationary value in a non-monotonic manner by mirroring some recent findings on non-linear economic growth (cf. Fiaschi and Lavezzi; 2007; O'Neill, 2012). Moreover, allowing productive capital to be paid according to its marginal productivity, I shown that Pareto optimal allocations typical of a centralized economy can also be replicated in a decentralized environment in which the prevailing wage is indexed to the current value of the labour market tightness indicator (cf. Chen et al. 2011). Furthermore, I shown that the wage that allows to implement efficient allocations is less volatile than (un)employment and it is consistent with perfect competition in the markets for goods only with vanishing values of the discount rate (cf. Aghion and Howitt, 1994; Hall, 2017).

The analysis presented in this paper could be extended in many different directions. For instance, it could be interesting to address the consequences of some imperfections in the capital market vis-à-vis labour market frictions that move away the return on wealth from the marginal productivity of capital (cf. Lee, 2021). Furthermore, another prominent extension could be the exploration of a two-sector economy in which there are distinct production and matching technologies for consumption and capital goods (cf. Uzawa, 1961). Within such an economy, the available stock of capital should be optimally allocated in the two productive sectors. At the same time, within each sector, the available labour force should be optimally allocated in production and recruiting activities. Consequently, the dynamic patterns followed by this model economy are likely to be influenced not only by the relative capitalization of each sector – as it happens in standard two-sector models (cf. Galor, 1992) – but also by the corresponding degree of labour market tightness. All the mentioned extensions are left, however, to further developments.

### Appendix A: Efficiency of decentralized allocations

In the stationary equilibrium of the decentralized economy described in Section 6, the Bellman equation for the value of an unmatched firm – say  $\pi_U^*$  – can be written as

$$\rho \pi_{\rm U}^* = -VC + \eta \left( \pi_{\rm M}^* - \pi_{\rm U}^* \right) \tag{A1}$$

where  $VC \equiv -\partial Y(t)/\partial V(t)|_{\mathcal{S}} = (1-\alpha) S(\Phi^*)^{\alpha}$ ,  $\eta \equiv B(\Psi^*)^{-(1-\theta)}$  whereas  $\pi_{\mathrm{M}}^*$  is the equilibrium value of a matched firm.

If there is free-entry in the market for goods  $\pi_{\rm U}^* = 0$ . Consequently, the equilibrium value of matched firm is given by

$$\pi_{\rm M}^* = \frac{(1-\alpha) S (\Phi^*)^{\alpha}}{B (\Psi^*)^{-(1-\theta)}}$$
(A2)

In the present setting, the matching surplus accrued from additional employment is given by individual consumption times the marginal contribution of employment to household's welfare as measured by the costate variable on the constraint for employment dynamics (cf. Chen et al. 2011). Therefore, assuming that  $\xi \in (0, 1)$  is the surplus's share accruing to the representative firm, whereas  $1 - \xi$  is the corresponding share accruing to the household, the equilibrium value of matched firm reads also as

$$\pi_{\rm M}^* = \xi C^* w^* \tag{A3}$$

In a Pareto optimal steady-state equilibrium, eq.s (9), (32), (A2) and (A3) imply that

$$-(1-\alpha) Sq^* (\Phi^*)^{\alpha} + \xi B \frac{w^*}{(\Psi^*)^{1-\theta}} = 0$$
 (A4)

The steady-state solution pinned down by eq. (A4) is equal to the one implied by eq. (10) only when  $\xi$  is equal to  $\theta$ .

In a similar manner, according to the notation introduced in eq. (47) the Bellman equation for the value of a matched firm can be written as

$$\rho \pi_{\rm M}^* = \Pi^* - \sigma \left( \pi_{\rm M}^* - \pi_{\rm U}^* \right) \tag{A5}$$

where  $\Pi^* = \left(\overline{W}^* - W^*\right) L^*$ .

Considering the free-entry condition, the expression for  $\pi_M^*$  merely reduces to

$$\pi_{\rm M}^* = \frac{\Pi^*}{\rho + \sigma} \tag{A6}$$

Taking into account that in the Pareto optimal solution the value of a matched firm has to equal to the fraction  $\theta$  of total surplus, the expressions in eq.s (A3), (A6), (10) and (22) imply that

$$W^* = (1 - \alpha) (1 - \theta) S (\Phi^*)^{\alpha} (1 + \Psi^*)$$
(A7)

The wage equation in (A7) is exactly the steady-state version of eq. (46). Q.E.D.

# Appendix B: The decentralized economy with a differentiated wage treatment

Whenever it possible to pay workers according to the activity in which they are employed by the representative firm the household problem reads as

$$\max_{\mathcal{C}_{H} \in \mathcal{A}_{0}^{H}} \int_{t=0}^{\infty} \exp(-\rho t) (\ln C(t)) dt$$
  
s.to  
$$A(t) = A(t) R(t) + W_{V}(t)V(t) + W_{X}(t)X(t) + \Pi(t) - C(t)$$
  
$$L(t) = (1 - L(t))\Gamma(\Psi(t)) - \sigma L(t)$$
  
$$A(0) = \overline{A}, \quad L(0) = \overline{L}$$
  
(B1)

where  $W_V(t)$  ( $W_X(t)$ ) is the real wage rate paid to workers employed in recruiting (production) activities.

The solution of the problem in (B1) is identical to the solution of the problem in (30). On the other side, when a separating wage strategy is feasible, the problem of the firm becomes the following:

$$\max_{\mathcal{C}_{\mathrm{F}}\in\mathcal{A}_{0}^{\mathrm{F}}} \int_{t=0}^{\infty} \exp\left(-\rho t\right) \left(Y\left(t\right) - W_{V}(t)V(t) - W_{X}(t)\left(L(t) - V(t)\right) - \left(R\left(t\right) + \delta\right)K(t)\right) dt$$
s.to
$$\overset{\cdot}{L}(t) = V(t)\Delta\left(\Psi(t)\right) - \sigma L\left(t\right)$$

$$L(0) = \overline{L}$$
(B2)

The FOC with respect to K(t) as well as the transversality condition for the problem in (B2) are identical to the expressions in (38) and (41). By contrast, the FOC with respect to V(t) and the optimal evolution of the costate variable associated to the dynamic constraint for employment are, respectively, given by

$$-(1-\alpha) S(\Phi(t))^{\alpha} - W_V(t) + W_X(t) + w_F(t) \Delta(\Psi(t)) = 0$$
(B3)

$$\dot{w}_{\rm F}(t) = w_{\rm F}(t) \left(\rho + \sigma\right) - (1 - \alpha) S \left(\Phi(t)\right)^{\alpha} + W_X(t)$$
 (B4)

On the one hand, in a steady-state equilibrium, eq.s (B3) and (B4) implies that

$$W_X^* = (1 - \alpha) S \left(\Phi^*\right)^{\alpha} + W_V^* \frac{\rho + \sigma}{\rho + \sigma - \Delta\left(\Psi^*\right)}$$
(B5)

On the other hand, assuming that the asset market clear by pricing capital at its marginal productivity and that the market for goods is competitive allows us to derive the following equilibrium expression:

$$W_V^* = ((1 - \alpha) S (\Phi^*)^{\alpha} - W_X^*) \frac{X^*}{V^*}$$
(B6)

Plugging eq. (B6) into eq. (B5) implies that  $W_X^* = (1 - \alpha)S(\Phi^*)^{\alpha}$ . Consequently, it necessarily follows that  $W_V^* = 0$ . Q.E.D.

### References

- AGHION, P., HOWITT, P. (1994), Growth and Unemployment, *Review of Economic Studies*, Vol. 61, No. 3, pp. 477-494.
- [2] ANDOLFATTO, D. (1996), Business Cycles and Labor-Market Search, American Economic Review, Vol. 86, No. 1, pp. 112-132.
- [3] BARRO, J.R., SALA-I-MARTIN, X. (2004), *Economic Growth*, Second Edition, MIT Press, Cambridge, Massachusetts.
- [4] BEAN, C.R., PISSARIDES, C.A. (1993), Unemployment, Consumption and Growth, European Economic Review, Vol. 37, No. 4, pp. 837-859.
- [5] BRZUSTOWSKI, T., PETROSKY-NADEAU, N., WASMER, E. (2018), Disentangling Goods, Labor, and Credit Market Frictions in three European Economies, *Labour Economics*, Vol. 50, No. C, pp. 180-196.
- [6] CARD, D. (2001), The Effect of Unions on Wage Inequality in the U.S. Labor Market, Industrial and Labor Relations Review, Vol. 54, No. 2, pp. 296-315.
- [7] CASS, D. (1966), Optimum Growth in an Aggregative Model of Capital Accumulation: A Turnpike Theorem, *Econometrica*, Vol. 34, No. 4, pp. 833-850.
- [8] CASS, D. (1965), Optimum Growth in Aggregative Model of Capital Accumulation, *Review of Economic Studies*, Vol. 32, No. 3, pp. 233-240.
- [9] CHEN, B-L, CHEN. H-J, WANG, P. (2011), Labor-Market Frictions, Human Capital Accumulation, and Long-Run Growth: Positive Analysis and Policy Evaluation, *International Economic Review*, Vol. 52, No. 1, pp. 131-160.
- [10] CLINE, W.R. (1992), The Economics of Global Warming, Peterson Institute for International Economics.
- [11] DIAMOND, P. A. (1982), Wage Determination and Efficiency in Search Equilibrium, *Review of Economic Studies*, Vol. 49, No. 2, pp, 217-227.

- [12] DUVAL, R., JI, Y., LI, L., OIKONOMOU. M., PIZZINELLI, C., SHIBATA, I., SOZZI, A., TAVARES, M.M. (2022), Labor Market Tightness in Advanced Economies, *IMF Discussion Notes*, No. 1.
- [13] EBELL, M., HAEFKE, C. (2003), Product Market Deregulation and Labor Market Outcomes, *IZA Discussion Paper*, No. 957.
- [14] ERIKSSON, C. (1997) Is There a Trade-Off Between Employment and Growth?, Oxford Economic Papers, Vol. 49, No. 1, pp. 77-88.
- [15] FARMER, R.E.A. (2013), Animal Spirits, Financial Crises and Persistent Unemployment, Economic Journal, Vol. 123, No. 568, pp. 317-340.
- [16] FARMER, R.E.A. (2012), Technical Appendix to Animal Spirits, Financial Crises and Persistent Unemployment, *mimeo*.
- [17] FARMER, R.E.A. (2010), Expectations, Employment and Prices, Oxford University Press.
- [18] FIASCHI, D., LAVEZZI, A.M. (2007), Nonlinear Economic Growth: Some Theory and Cross-Country Evidence, *Journal of Development Economics*, Vol. 84, No. 1, pp. 271-290.
- [19] GALOR, O. (1992), A Two-Sector Overlapping-Generations Model: A Global Characterization of the Dynamical System, *Econometrica*, Vol. 60, No. 6, pp. 1351-1386.
- [20] GUERRAZZI, M. (2023), The Keynesian Nexus Between the Market for Goods and the Labour Market, forthcoming in the International Review of Economics: Journal of Civil Economy.
- [21] GUERRAZZI, M. (2015), Animal Spirits, Investment and Unemployment: An Old Keynesian View of the Great Recession, *EconomiA*, Vol. 16, No. 3, pp. 343-358.
- [22] HALL, R. (2017), High Discounts and High Unemployment, American Economic Review, Vol. 107, No. 2, pp. 305-330.
- [23] HORNSTEIN, A., KRUSSEL, P., VIOLANTE, G.L. (2007), Modelling Capital in Matching Models: Implications for Unemployment Fluctuations, Working Papers in Economics of the Princeton University, No. 2.
- [24] HOSIOS, A.J. (1990), On the Efficiency of Matching and Related Models of Search and Unemployment, *Review of Economic Studies*, Vol. 57, No. 2, pp. 279-298.
- [25] ITSKHOKI, O., MOLL, B. (2019), Optimal Development Policies with Financial Frictions, *Econometrica*, Vol 87, No. 1, pp. 139-173.
- [26] JANIAK, A., WASMER, E. (2014), Employment Protection and Capital-Labor Ratios, *IZA Discussion Papers*, No. 8362.

- [27] KOOPMANS, T.C. (1965) On the Concept of Optimal Economic Growth, in JOHANSEN, J. (Ed.), The Econometric Approach to Development Planning, North Holland, Amsterdam.
- [28] KYDLAND, F.E., PRESCOTT, E.C. (1982), Time to Build and Aggregate Fluctuations, *Econometrica*, Vol. 50, No. 6, pp. 1345-1370.
- [29] LAYARD, R., NICKELL, S.J., JACKMAN, R. (1991), Unemployment: Macroeconomic Performance and the Labour Market, Oxford University Press, New York.
- [30] LEE, K. (2021), Labor Market Frictions, Capital, Taxes and Employment, International Tax and Public Finance, Vol. 28, No. 6, pp. 1329-1359.
- [31] MASTERS, A.M. (1998), Efficiency of Investment in Human and Physical Capital in a Model of Bilateral Search and Bargaining, *International Economic Review*, Vol. 39, No. 2, pp. 477-494.
- [32] MERZ, M. (1995), Search in the Labor Market and the Real Business Cycle, Journal of Monetary Economics, Vol. 36, No. 2, pp. 269-300.
- [33] MORTENSEN, D. T. (1982), The Matching Process as a Noncooperative Bargaining Game, in MCCALL, J.J. (ed.), *The Economics of Information and Uncertainty*, pp. 233-254, University of Chicago Press, Chicago.
- [34] NORDHAUS, W.D. (1994), Managing the Global Commons: The Economics of Climate Change, MIT Press, Cambridge, Mass.
- [35] O'NEILL, D.W. (2012), Measuring Progress in the Degrowth Transition to a Steady State Economy, *Ecological Economics*, Vol. 84, No. C, pp. 221-231.
- [36] PISSARIDES, C.A., VALLANTI, G. (2007), The Impact of TFP on Steady-State Unemployment, *International Economic Review*, Vol. 48, No. 2, pp. 607-640.
- [37] PISSARIDES, C.A. (2000), *Equilibrium Unemployment Theory*, 2nd Edition, MIT Press, Cambridge, Mass.
- [38] PISSARIDES, C.A. (1985), Short-Run Dynamics of Unemployment, Vacancies, and Real Wages, American Economic Review, Vol. 75, No. 4, pp. 676-690.
- [39] RAMSEY, F.P. (1928), A Mathematical Theory of Saving, *Economic Journal*, Vol. 38, No. 152, pp. 543-559.
- [40] SHIMER, R. (2010), Labor Markets and Business Cycles, Princeton University Press, Princeton, New Jersey.
- [41] SHIMER, R. (2005), The Cyclical Behavior of Equilibrium Unemployment and Vacancies, American Economic Review, Vol. 95, No. 1, pp. 25-48.

- [42] STERK, V. (2015), The Dark Corners of the Labor Market, Meeting Papers of the Society for Economic Dynamics, No. 798.
- [43] STERN, N.H. (2007), *The Economics of Climate Change: The Stern Review*, Cambridge: Cambridge University Press.
- [44] UZAWA, H. (1961), On a Two-Sector Model of Economic Growth, Review of Economic Studies, Vol. 29, No. 1, pp. 40-47.
- [45] VILLENA-ROLDAL, B. (2010), Aggregate Implications of Employer Search and Recruiting Selection, Documentos de Trabajo, Centro de Economía Aplicada, Universidad de Chile, No. 271.